

FAIR workshop ASAP, 28 March 2023





What is FAIR & why you should care Ronald Cornet





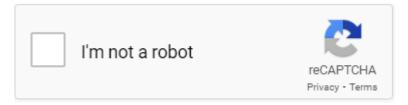







For:






Schultes, Erik. (2021). Official GO FAIR Foundation icons for the Three-Point FAIRification Framework (Version 1). Zenodo. Image: doi.org/10.5281/zenodo.4678332
Creative Commons Attribution Share Alike 4.0 International









protocol



Open, free protocol



















Find & use

Metadata

Infrastructure

Comm. Protocol

Vocabularies

Provenance



15 FAIR Principles

- Detailed description: https://www.go-fair.org/fair-principles/
- FAIR Principles = "What", not "how"
- Enabling paradigm shift from data sharing to data visiting / availability











Why you should care

1. Strategy

Amsterdam UMC - Strategische doelstellingen voor 2021 -2025

Zorg	Onderzoek	Onderwijs & Opleiden	
ren zorg van aantoonbare persoonlijke waarde	Wij gebruiken onderzoek en data om de zorg en gezondheid in de wereld te verbeteren	We leiden op tot professionals die aantoonbaar samenwerken en zorgzaam en initiatiefrijk zijn	Wij z onze stude
atiënt leren wij voor de zorg van morgen	Met onze universiteiten onderzoeken we de interactie tussen molecuul, patiënt en populatie	Wij maken gebruik van de kracht van onze beide universiteiten	en v
ze zorg is muurloos	Wij investeren in talentvolle teams	Wij leiden op <i>met</i> de regio, <i>voor</i> de wereld	
en de gezondheidsverschillen terdammers en in de wereld	Wij waarderen onderzoek op maatschappelijke impact	Al onze mensen blijven een leven lang leren en opleiden	beid part tear
	Organisatie		Ams
	Wij zijn Amsterdam UMC		
Amsterdam UMC inspireert al zijn medewerkers Onze leidinggevenden verbinden, nemen verantwoordelijkheid, tonen veranderkracht en zijn vrolijk			
			DATA mak
Duurzaamheid is de leidraad in ons denken en doen			steed
	In al ons werk gebruiken en delen we data		



Wij zijn ZORGZAAM voor onze patiënten, studenten, collega's, voor de maatschappij en voor de wereld



Alleen SAMEN met beide universiteiten, partners, de regio en in teams kunnen wij Amsterdam UMC zijn



DATA EN DIGITALISERING maken wat wij doen steeds beter

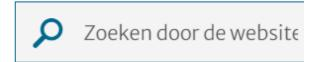


Why you should care

- 1. Strategy
- 2. Money
 - "we found that the annual cost of not having FAIR research data costs the European economy at least €10.2bn every year."

Cost of not having FAIR research data (europa.eu)





Subsidies

Onderzoek & resultaten

Actueel

ZonMw's procedures voor datamanagement en datastewardship zijn erop gericht om data te creëren die FAIR zijn, dat wil zeggen vindbaar, toegankelijk, koppelbaar en herbruikbaar zijn (Findable, Accessible, Interoperable and Reusable). Dit beleid is erop gericht om bij te dragen aan onderzoek van hoge kwaliteit binnen én buiten de projecten gefinancierd door ZonMw.

Lees meer over de volgende onderwerpen op onze Engelse website:

- FAIR data en datamanagement
- Datamanagement in jouw onderzoeksproject
- Achtergrondinformatie
- Het FAIRificeren van data
- Open Science in COVID-19 onderzoek

FAIR data en datamanagement is onderdeel van het ZonMw beleidsspeerpunt <u>Open Science - FAIR</u> <u>data</u>

Wij communiceren over FAIR-data met name in het Engels omdat Nederlandse onderzoekers ook in het buitenland werken en omdat buitenlandse onderzoekers aan Nederlandse onderzoeksprojecten meewerken.



Why you should care

- 1. Strategy
- 2. Money
- 3. Time



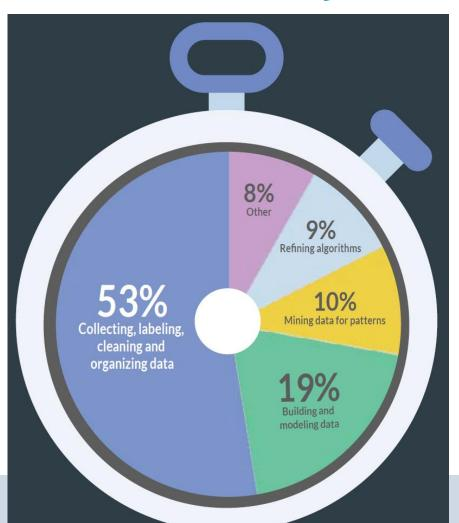
The New York Times

For Big-Data Scientists, 'Janitor Work' Is Key Hurdle to Insights

Data scientists, according to interviews and expert estimates, spend from 50
percent to 80 percent of their time mired in this more mundane labor of
collecting and preparing unruly digital data, before it can be explored for
useful nuggets.



What activity takes up most of your time?



Data Scientist Report 2017 - CrowdFlower



Why you should care

- 1. Strategy
- 2. Money
- 3. Time
- 4. Sustainability
 - Burden for clinicians, trial nurses, patients
 - Existing data without research capacity
 - Research capacity without existing data



FAIR Research Data Management

- 1. Reuse existing data as much as possible
- 2. Reuse existing metadata as much as possible (schemas, vocabularies, data dictionaries, ...)
- 3. Think about and implement making data FAIR before you start collecting
- 4. Make existing data FAIR







https://orcid.org/0000-0002-1704-5980

https://www.wikidata.org/wiki/Q44402672

https://www.linkedin.com/in/ronaldcornet/

http://www.isni.org/000000352294699

https://dblp.org/pid/79/6471 info:eu-repo/dai/nl/292976100 Ronald Cornet, PhD | Associate professor; Principal Investigator; Principal Educator
Medical Informatics
Amsterdam Public Health Research Institute
Location AMC | J1b-115 | Meibergdreef 15, 1105 AZ Amsterdam
T: +31 20-566 52 05 | E: r.cornet@amsterdamumc.nl





FAIR workshop ASAP, 28 March 2023







The HELIUS study & FAIR data

Dr. Henrike Galenkamp

Dept of Public and Occupational Health

Support4Research meeting 24 January 2023









Background

- HELIUS: HEalthy Life in an Urban Setting
- Aim: to get insight in (the causes of) the unequal burden of diseases across ethnic groups
- Initiated in 2010 by AMC together with Public Health Service (GGD) of Amsterdam
- Cohort study among 6 ethnic groups (aged 18-70y) living in Amsterdam:

Dutch Turkish

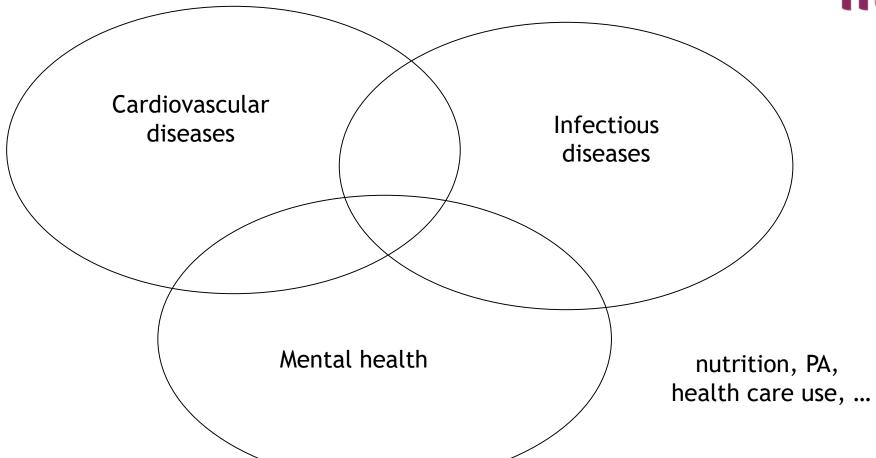
African Surinamese Moroccan

South-Asian Surinamese Ghanaian





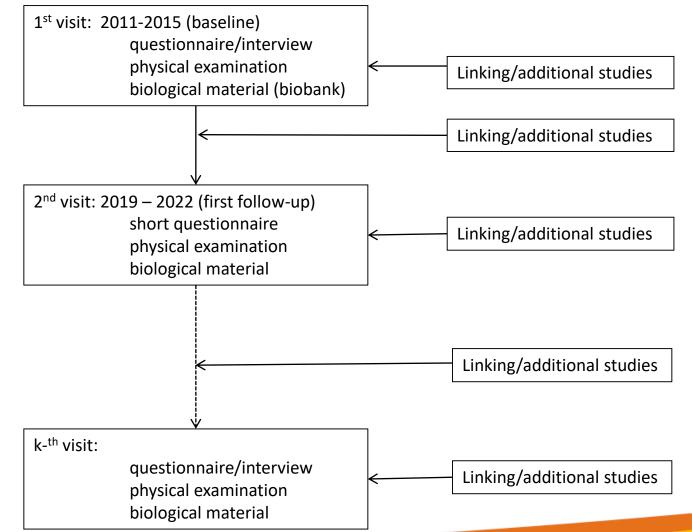




Longitudinal design





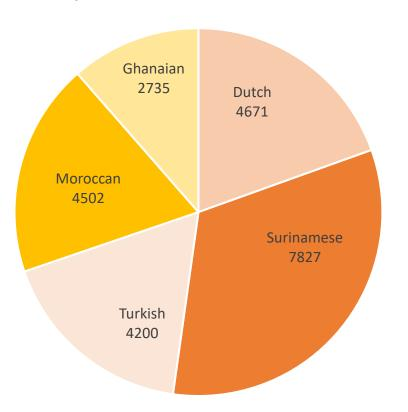


time

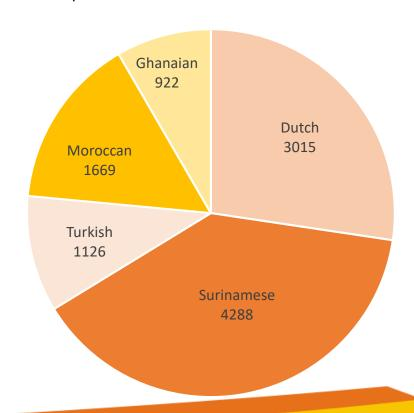




24,782Participants finished the HELIUS-1 measurement



11,039Participants finished the HELIUS-2 measurement





FAIR data in HELIUS



General: we strive for good quality data, that are meaningful and that can be used by researchers from different disciplines

- 1. Data collection
- 2. Data sharing






- 1. Questionnaire/interview
- 2. Physical examination
- 3. Biological material (lab and biobank storage)
- 4. Linking to registries
- 5. Additional studies (substudies)

















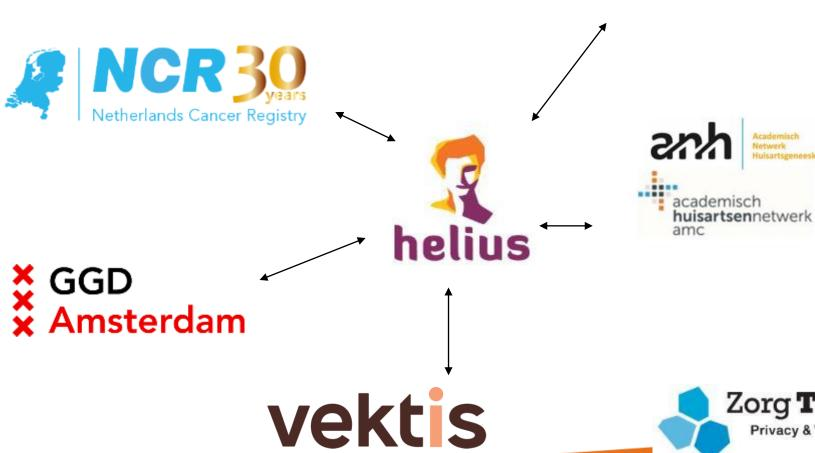


- Logistics database
- Research database
 - Applications: Castor, Limesurvey
- Quality control measures
 - Training
 - SOPs
 - Validation checks
- Use of validated measurements, existing vocabularies, scripts
- Data safety control



Data linkages









FAIR



- 1. Data collection
- 2. Data sharing



Between 2010 and 2022: 180 scientific publications







We welcome researchers to use HELIUS data!

Procedures are described in HELIUS Collaboration Policy:

- 1. Submit a Publication proposal, including:
 - Statistical analysis plan, List of requested variables
- 2. Review by HELIUS board
 - Falls within scope of HELIUS, Scientific quality, Potential overlap
- 3. Sign Data Transfer Agreement
- 4. Free of charge for Amsterdam UMC researchers











- Tracking of datasets:
 - Each project has own identifier:



- Enabling:
 - Findability
 - Reproducibility
 - Transparancy about results (e.g. for audits)







- Data sharing Open science
 - For publishing data additional consent is needed
 - Synthetic data
- Data visibility
 - Secured environment for analysing data
 - Improve data showcase
 - Increased complexity (follow-up waves, sub studies)









HELIUS-COVID study



View project



General information

CEDAR admin project ID https://repo.metadatacenter.org/template-instances/b7251b2e-730b-4cb5-80d4-2465f045fb48

Ethnicity and COVID-19: epidemiology and control measures

Acronym

Websites https://www.heliusstudy.nl/

Principal investigator https://orcid.org/0000-0002-0921-2232

https://orcid.org/0000-0002-5904-3465

https://orcid.org/0000-0002-8963-4012













heliuscoordinator@amsterdam umc.nl

www.Heliusstudy.nl



FAIR workshop ASAP, 28 March 2023





How do I make my data FAIR?

Rudy Scholte, domain head Research Data Management

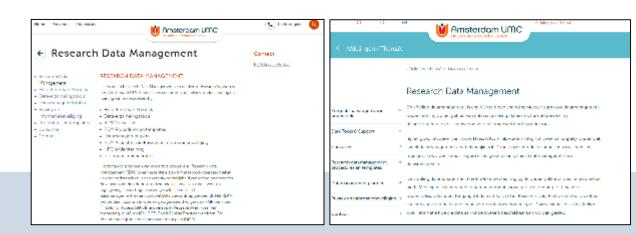




RDM is here to help you!

- Research Data Management
- Compute, storage facilities
- Software management
- Consultation, information and education
- Applications for data collection, archiving, reuse
- Reuse of care data, text mining
- Intranet <u>AMC</u> / <u>VUmc</u> (search for 'RDM')
- ServiceNow







Study preparation - 1

Follow <u>SOP Research Data Management</u> (K2)
 Write your Data Management Plan



Include data reuse in your informed consent
 For nWMO: general consent procedure?





Manufacture Control Co		
Data management plan F01 Data management plan v2.0 – RDM		
For requirements, explanation of the topics, definitions and abbreviations, see <u>SOP 001 – RDM –</u> <u>Amsterdam UMC</u> . The numbers in this DMP template refer to the numbers in the SOP 001 RDM.		
The following study info provides relevant information regarding data management requirements:		
Study number (ABR/METC)		
Study (acronym or short title)		
Sponsor (Verrichter/initiator/coördinerende hoofdonderzoeker)		



Study preparation - 2

- Choose your
 - application for data collection consider reuse of existing (care) data eCRF / questionnaire support and review
 - working / storage / compute environment









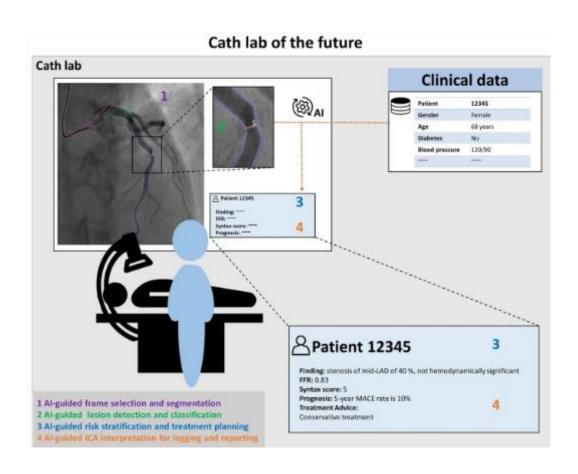


- Define your dataset according to common standards
 - SNOMED, LOINC
 - common definitions in your field
 - validated questionnaires, standard Castor pages





Reuse of existing data - RAISE (Cardiology)



- Discrete data and notes, images
- Anonymization by external partner
- Algorithm development in MyDRE





Data collection

- Quality control
 - Built-in validation checks on missings, outliers, logical combinations
- Change control
 - On data and application design
- Safe and restricted access to / transfer of data



Standard applications and tools offer these facilities



Data processing & analysis

- Have a Statistical Analysis Plan (SAP) in place
- Control your software / syntax / script Software should be FAIR as well, especially when software is main research output
 - Version control
 - Descriptive comments





Writing / publishing your manuscript

• Create a Digital Object Identifier (DOI) and add to manuscript



Dataverse as publication platform







Data sharing and archiving

- Publish study documentation:
 - Protocol, DMP, SAP
 - Code book
 - Conditions & procedures for reuse
- Keep track of your data files
 - Metadata schema
 - File tracking, automated actions
- Archive your data in collaboration with RDM sustainable and for free
- Sharing and archiving software

















AmsterdamUMCdb

The first freely accessible intensive care database from within the European Union containing deidentified health data related to tens of thousands of European intensive care unit admissions, including demographics, vital signs, laboratory tests and medications.

AmsterdamUMCdb Leadership



Paul Elbers, I



Patrick Thoral, ∟ MD

Intensivist, Amsterdam UMC

Database content and technical aspects

AmsterdamUMCdb is a relational database consisting of 7 tables. The current version is v1.0. It is distributed as tab separated files and will be made available at the EASY repository from the Dutch Archiving and Networked Services (DANS). A detailed description of AmsterdamUMCdb and its data is available at our GitHub repository.

Requesting Access

The database, although de-identified, still contains detailed information regarding the clinical care of patients, so must be treated with appropriate care and respect and cannot be shared without permission. This is outlined in the End User Licence. Those seeking to use AmsterdamUMCdb must complete the following formal steps:



More information and contact







- Intranet: <u>VUmc</u> / <u>AMC</u> (search for 'RDM')
- ServiceNow
- Research website: Research roadmap Amsterdam UMC_/ Research Support Amsterdam UMC_/